



Ascentac OPM120 Series, Optical Power Meter, provides high accuracy for optical power measurement in fiber-optic network. It has a wide dynamic range from +6 to -70dBm or +26 to -50dBm. Offering seven calibrated wavelengths (850nm, 1300nm, 1310nm, 1490nm, 1550nm, 1625nm & 1650nm) makes it ideal for both single-mode and multi-mode fiber testing. Furthermore, its wavelength can be automatically selected when it is paired with Ascentac Optical Light source (OLS200).

Optical Power Meter

Ascentac OPM 120

High Accuracy, Maximum Dynamic Range of 76 dB & High Power Measurement Capability

Feature

- 7 calibration wavelengths
- Automatic wavelength recognition for time saving and error-free (Must use with Ascentac OLS200)
- Analysis of cable status e.g. Low Power (Displayed on screen) (Threshold can be set up)
- Document results and generate reports to PC via USB connection
- Generous data storage up to 1000 records
- Auto shutdown & backlight sleep mode for extending the battery life (Programmable)
- Option: Function of Visual Fault Locator with CW (Continuous Wavelength) or modulated tones at 1Hz or 2Hz

Application

 Optical power or loss measurement in telecom or CATV installation and maintenance

Description

Technicians are not required to manually set up the calibration parameter. It speeds up the test and eliminates possible failures of setting.

Ascentac OPM120 Series also has the capacity to analyze the cable status. "Low Power" alarm reads on screen when the measured value is lower than the threshold users set up. Test results can be stored up to

Appearance

- 2.4 inch ultra-bright TFT color LCD with backlight function (Comfortable and easy to read display for darker operation)
- Pass/fail results with LED indicator (Usersettable thresholds)
- 3 Hole to attach strap for hands-free
- Interchangeable adapters for superior flexibility



Removable adapters for easy cleaning

5 Dust cap for protecting optical interface plus as a stand for hands-free



- lntuitive interface for easy use
- 7 4 AAA-size dry batteries (Easily obtained) or rechargeable batteries charged by USB (Reduce the operational cost)

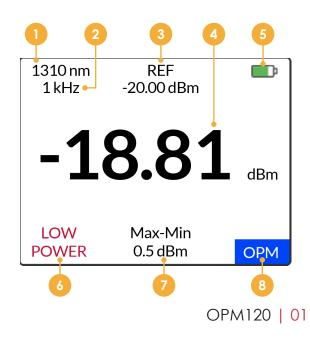
Measurement Display

- Wavelength (850nm, 1300nm, 1310nm, 1490nm, 1550nm, 1625nm, 1650nm)
- 2 Detected signal (CW, 270Hz, 1kHz, 2kHz)
- 8 Reference power
- 4 Power measurements in dBm or mW
- 5 Battery status (Low battery indicator) to remind users of replacing batteries
- \delta Alarm indicator
- 7 Total loss measurement
- 8 Function mode (OPM & VFL)

1000 records and easily transferred to PC via USB connection.


Its interchangeable connectors (SC, FC, LC, Universal 2.5mm&1.25mm) are dust-and-drop protected. All other common features like relative measurements and auto-shutdown are included.







When to Use OPM120

 Optical Power Measurement Connect one end of the patch cord to the adapter cap and the other end to the optical output to be measured



2. Optical Loss Measurement Performing with OLS to measure optical power to calculate optical loss

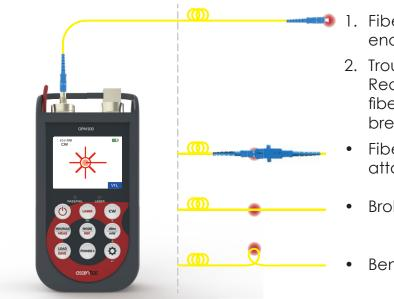




OPM

OLS

When to Use Built-in VFL in OPM120



- 1. Fiber identification & End-toend continuity tests
 - 2. Troubleshooting Red illumination indicating fiber damages, bends or breaks
 - Fiber connector not properly attached
 - Broken fibers inside
 - Bending

Specification

OPM Specification	า	
Power Range (dBm)	+26 to -50	+6 to -70
Detector	InGaAs	
Uncertainty (dB)	≤ ± 5 % or ≤ ± 0.25 dB (@-10dBm or -20dBm)	
Linearity (dB)	≤± 0.1	
Resolution (dB)	0.01	
Calibrated Wavelength(nm)	850, 1300, 1310, 1490, 1550, 1625, 1650	
Optical Connector	Interchangeable FC / SC / LC / Universal 2.5mm / Universal 1.25mm adapter (Option)	
VFL Specification	(Option)	
VFL Specification Wavelength (nm)	(Option) 650 ± 10 (Visible)	
		ption)
Wavelength (nm)	650 ± 10 (Visible)	/
Wavelength (nm) Output Power (mW)	650 ± 10 (Visible) 1, 10, 30 or 50 (Op CW(Continuous V	/
Wavelength (nm) Output Power (mW) Modulation Output	650 ± 10 (Visible) 1, 10, 30 or 50 (Op CW(Continuous V 1Hz, 2Hz	/
Wavelength (nm) Output Power (mW) Modulation Output Distance (km)	650 ± 10 (Visible) 1, 10, 30 or 50 (Op CW(Continuous V 1Hz, 2Hz > 5	/
Wavelength (nm) Output Power (mW) Modulation Output Distance (km) Optical Connector	650 ± 10 (Visible) 1, 10, 30 or 50 (Op CW(Continuous V 1Hz, 2Hz > 5	/

Display		
2.4 inch ultra-bright TFT color LCD with backlight function		
Power Supply		
Dry batteries or rechargeable NiMH batteries (Charged by USB connection): AAA-size x 4		
Battery Life (hours) (with backlight-LOW) (OPM mode)	> 25	
Environment		
Working Temperature (° C)	-10 to +60	
Storage Temperature (° C)	-30 to +70	
Relative Humidity (%)	5 to 95, Non-condensing	
Dimensions and Weigl	nt	
Size (H x W x D) (mm)	150 x 75 x 30	
Weight (g) (batteries included)	Approximately 250	
Standard Accessories		
Main unit, AAA battery 4pcs, One-year warranty	Carrying bag, Shoulder strap,	

Ordering Information

OPM 01-0012 X + A0-001 XX

Power Range **O**-

1 : +6 dBm to -70dBm 2 : +26dBm to -50dBm

Adapter **O**

- 01 : Interchangeable FCadapter
- 02: Interchangeable SCadapte
- 03: Interchangeable LCadapter
- 04 : Interchangeable universal 2.5mm adapter
- 05: Interchangeable universal 1.25mm adapter

Option	
Visual Function Locator (VFL)	
A1-01104	1mW, Built-in Universal 2.5mm Tip Sleeve
A1-01204	10mW, Built-in Universal 2.5mm Tip Sleeve
A1-01304	30mW, Built-in Universal 2.5mm Tip Sleeve
A1-01404	50mW, Built-in Universal 2.5mm Tip Sleeve
Adaptor for OPM	
A0-00101	Interchangeable FC Adapter
A0-00102	Interchangeable SC Adapter
A0-00103	Interchangeable LC Adapter
A0-00104	Interchangeable Universal 2.5mm Adapter
A0-00105	Interchangeable Universal 1.25mm Adapter
USB Power Adapter	
A0-00201	USB Power Adapter, US Plug
A0-00202	USB Power Adapter, EU Plug
A0-00203	USB Power Adapter, UK Plug
A0-00204	USB Power Adapter, AU Plug
USB Cable	
A0-00301	Micro USB to USB-A
Fiber-optic Patch Cord	
A0-00601	Single Mode 9/125SC/UPC to SC/UPC2m
A0-00602	Single Mode 9/125SC/UPC to LC/UPC2m
A0-00603	Single Mode 9/125SC/UPC to ST/UPC2m
A0-00604	Single Mode 9/125SC/APC to SC/UPC2m
A0-00605	Single Mode 9/125SC/APC to LC/UPC2m
A0-00606	Single Mode 9/125SC/APC to SC/APC2m
A0-00607	Single Mode 9/125FC/UPC to FC/UPC2m
Adapter Cleaning Sticks - 100 pc	s/box
02-0A110	1.25mm without ESD (Electro-Static Discharge)
02-0A120	2.5mm without ESD (Electro-Static Discharge)
02-00421	1.25mm with ESD (Electro-Static Discharge)
02-00422	2.5mm with ESD (Electro-Static Discharge)
Fiber Cleaner - 400 wipes/pc	
02-00411	Fiber Cleaner1 slot
02-00412	Fiber Cleaner2 slots
02-00421	Cartridge1 slot
02-00422	Cartridge2 slot
Replacement Parts	
A0-00001	Battery Cover Cap

Example : OPM 01-00121 + A0-00101 Option: A1-01104, A0-00102, A0-00201, A0-00301

Ο

 $\textcircled{\sc c}$ Copyright 2025 Ascentac. All rights reserved. The information in this document is subject to change without notice.



ASCENTAC For the latest information regarding this product, please visit our website at http://www.ascentac.com

Contact us